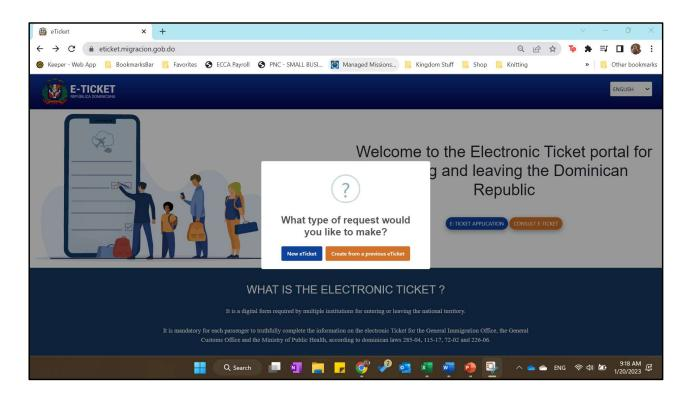


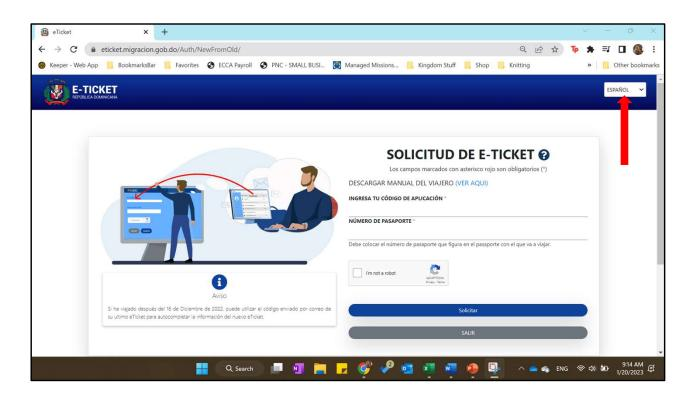
So you're coming to the Dominican Republic! Super! We can't wait to see you!

One thing you MUST do before you can board the airplane is to complete an E-TICKET application. This can be completed up to 72 hours before your flight.

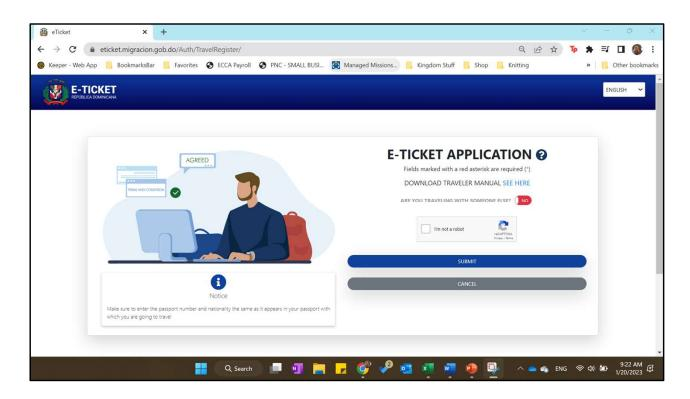
- Step 1: Go to https://eticket.migracion.gob.do/
- Step 2: Choose English in the top right-hand corner
- Step 3: Click E Ticket Application if you are beginning a new application.



This box will pop up. (Note that it might be in Spanish – don't panic) **CLICK** the BLUE button if you are starting a new E-Ticket application for entrance into the Dominican Republic. **CLICK** the **ORANGE** button only if you already have an E-Ticket made for your entry into the country and want to make your E-Ticket for your departure.



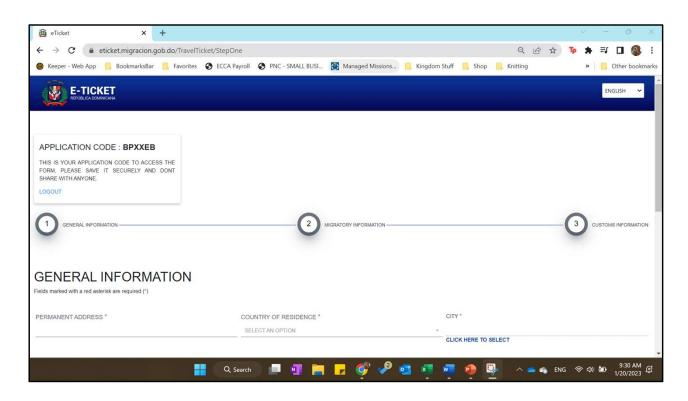
NOTE: If at anytime the following screens appear in Spanish, remember that you can change it back to English by clicking the dropdown button in the top right-hand corner and choosing "English"



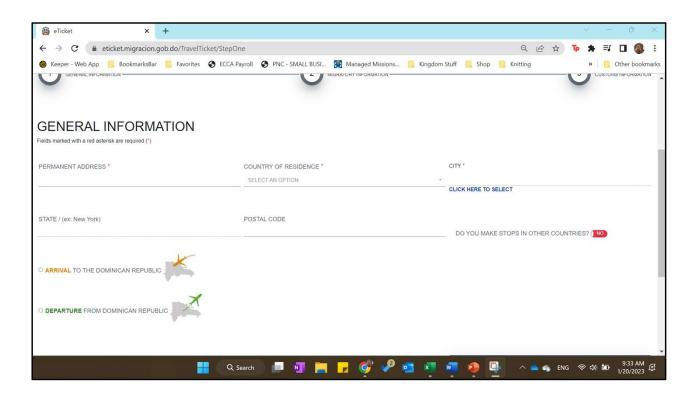
If you are applying for an E-Ticket for entry into the Dominican Republic, you will see this screen next. Answer the question about whether you are traveling with someone else "YES" ONLY if you are traveling with another family member and want to process your E-Tickets together. Otherwise, leave the answer as "NO".

CLICK the "I am not a robot" box and complete any picture verification tests that may or may not pop up.

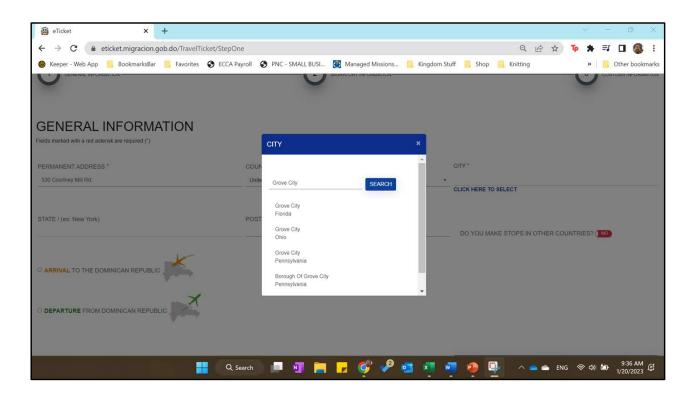
CLICK "SUBMIT"



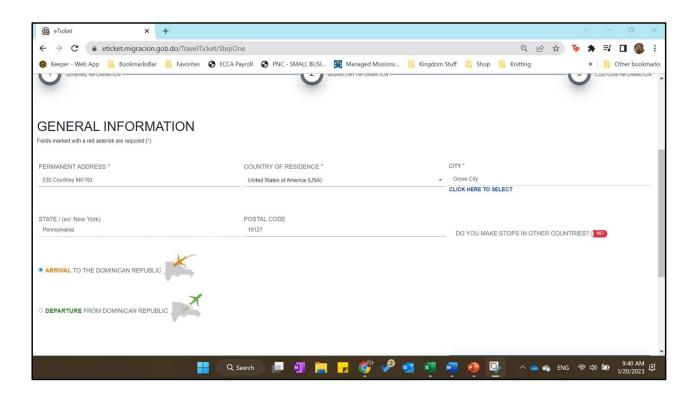
This is the first screen of your E-Ticket application and includes your **APPLICATION CODE** in the box in the top left-hand corner. **WRITE THIS CODE DOWN OR TAKE A PICTURE OF IT** for easy access to your E-Ticket later.



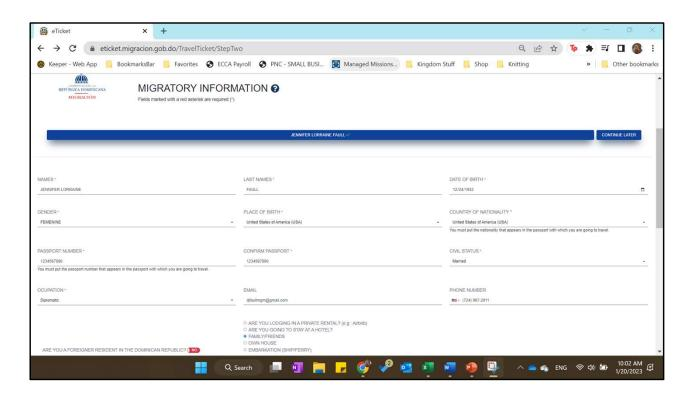
Enter your address AS IT APPEARS ON YOUR PASSPORT.



To enter your city, you must click the blue words "CLICK HERE TO SELECT", enter the name of your city and hit SEARCH; then choose your city from the list. If your city is not found in the search, choose a city close to your town and use that — even if it doesn't match what is on your passport. You will enter your CORRECT zip code under "Postal Code".

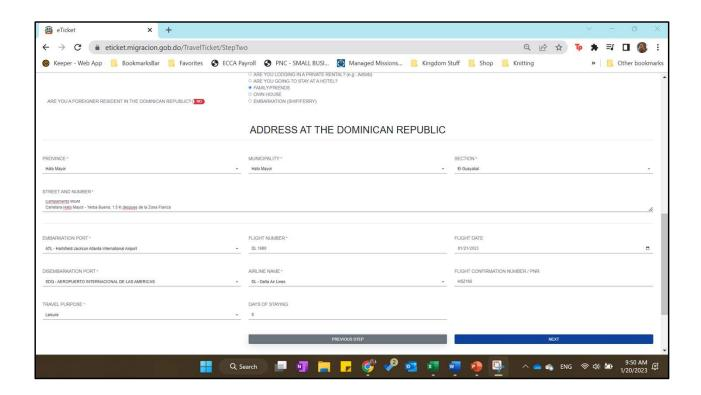


Likely you did not make any stops in other countries but if you did, slide that "NO" to "YES" and complete the information requested. Click the box for "ARRIVAL" to the Dominican Republic. Click NEXT.



Enter the requested information as it appears on your passport.

Choose the option that you are staying with "FAMILY/FRIENDS".



Fill in the information for the address at the MGM Center:

PROVINCE: Hato Mayor **MUNICIPALITY:** Hato Mayor **SECTION:** El Guayabal

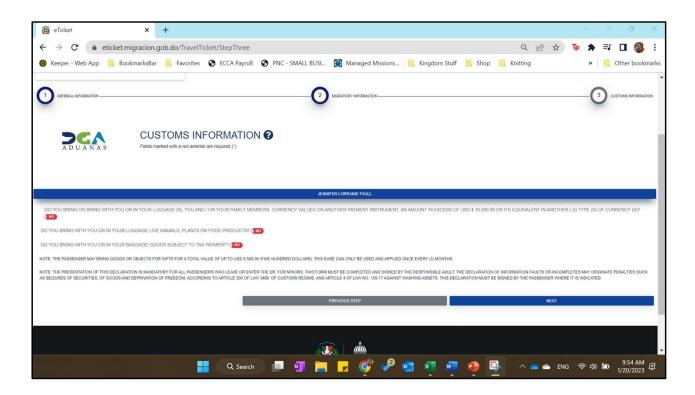
STREET AND NUMBER: Campamento MGM; Carretera Hato Mayor - Yerba Buena; 1.5 K

despues de la Zona Franca

Fill in your flight information (**SDQ** = Airport at Santo Domingo aka "Las Americas"; **PUJ** = Airport at Punta Cana)

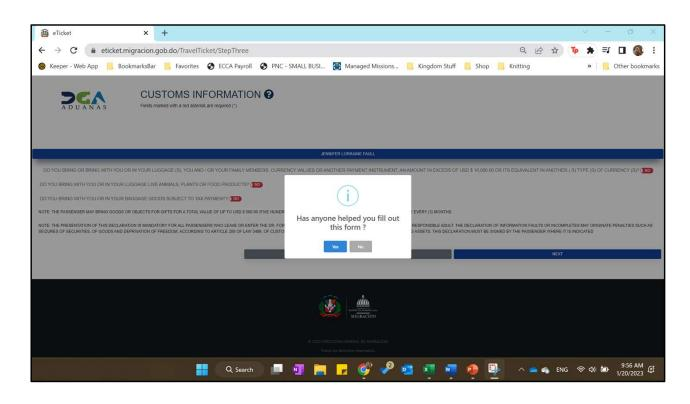
Choose "LEISURE" for the reason you're coming to the DR.

CLICK "NEXT"

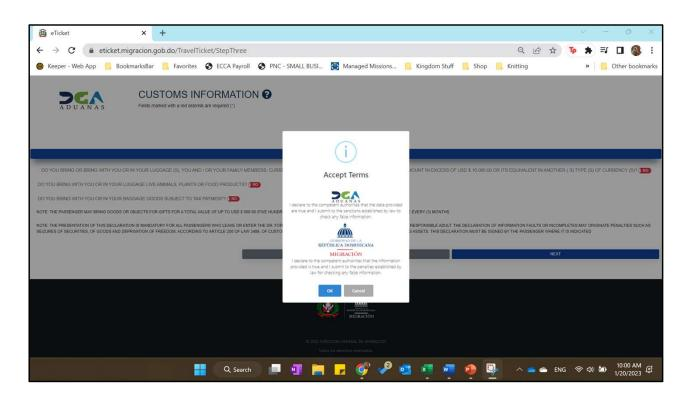


Just answer all of these questions "NO"

CLICK "NEXT"



CLICK "NO"

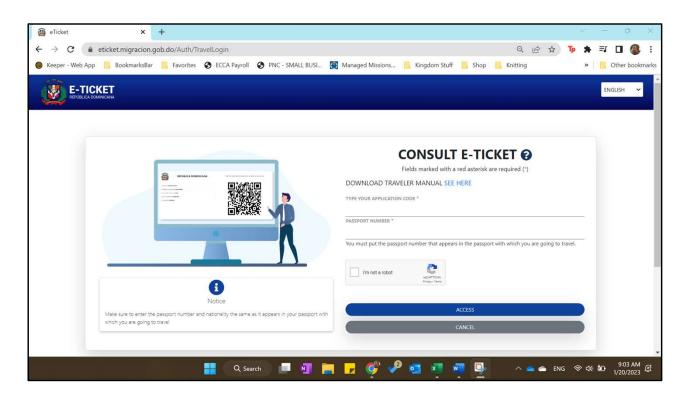


CLICK "OK"

REPUBLICA DOMINICANA	
NAMES:	回熱強制回
PASSPORT NUMBER:	CEPG_567-7685
COUNTRY OF NATIONALITY: USA	AND PROPERTY.
DATE OF ISSUE: 09/06/2022	95####################################
MIGRATION: ENTRADA	1 Sept. B. C.
	FEET ACT 78 1.75 FM

You will now have the option of creating your exit E-ticket at this time. PLEASE DO THIS NOW IF AT ALL POSSIBLE! Our internet access is weak and spotty at best at the MGM center, and we cannot guarantee that you will be able to apply for and print your departure E-Ticket there.

Once you have completed the application, your E-tickets will pop up. **Please print these** and bring them with you to the airport on the day of your flight. You should also take a picture of the E-ticket but note that some airlines may not accept the photo as a valid copy of your E-ticket. Additionally, you can save this ticket as a .pdf file that can be uploaded to your airline portal if they provide this option.



Finally, to consult an existing E-ticket (one for which you already have an application code), go to this website: https://eticket.migracion.gob.do/Auth/TravelLogin